

Student

Scott Vigallon

Account

DEMO - Distance School

Assessment Started

December 10, 2015 @ 10:44 AM CST

Assessment Completed

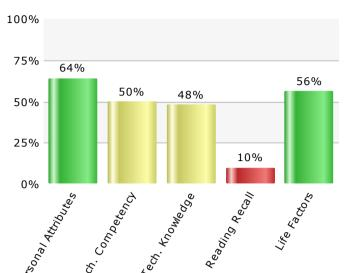
December 10, 2015 @ 10:52 AM CST

of online courses:

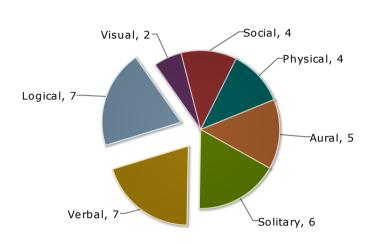
5

Assessment Summarv

General Summary

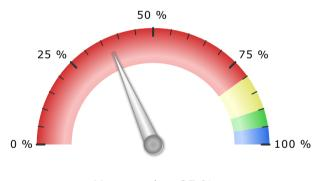


Learning Styles



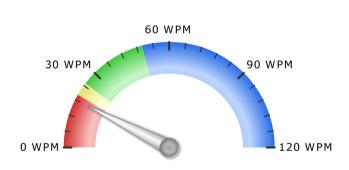
Your primary learning styles are Logical, and Verbal

Typing Accuracy



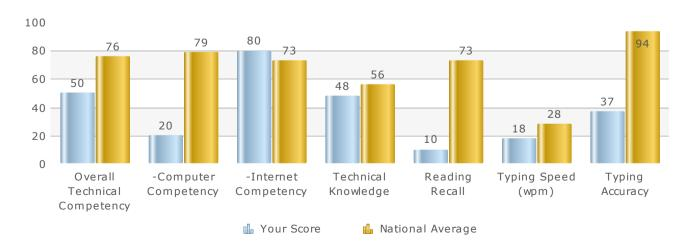
Measured at 37 %

Typing Speed



Measured at 18 WPM

Comparison To National Averages



The national average represents the average of all students from all schools who have taken this version of the assessment. These national averages are automatically updated monthly.

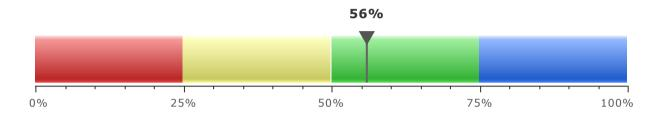
Life Factors

Many students strongly desire to continue their education. However, often other situations in life prevent them from being able to do so. The Life Factors section of SmarterMeasure asks questions about other elements in your life that may impact your ability to continue your education. The section measures five items: Time, Place, Reason, Resources, and Skills.

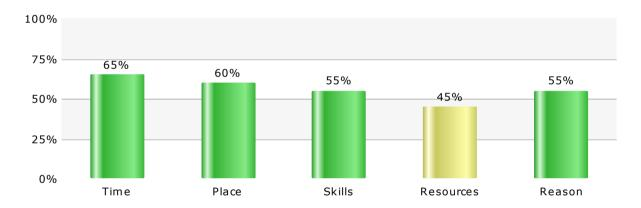
You may be able to modify circumstances which impact some of these life skills. If so, you are encouraged to take appropriate action to help yourself succeed. But some of the circumstances in life may be beyond your control. If this is the case, being aware of these realities and planning accordingly may be beneficial for you.



The maximum possible score for this section is 100%. You scored a total of 56%.



Detailed Item Results





Time

The amount of time you have available to participate in activities related to your school work is a **minor concern**. While you do have some time available for your school work, you need to communicate with others that you are continuing your education and may need to opt out of some activities to devote time to studying. You need to identify exactly what times of day you have available for studying and then guard that time just like it was an appointment on your calendar. Avoid activities like social networking which research has shown can easily consume too much time and distract you from studying.



Place

Your answers indicate that having an identified, appropriate place to study is a **minor concern** for you. It is good that you have thought about the places at which you can study. Now you may need to communicate to others about your plans and how you would appreciate their respect of your privacy while studying. Review the resources below for helpful tips on places to study.



Skills

Your responses to this section indicate that you have had some success in the past with academic pursuits, but

you are **moderately concerned** about your academic success now. Think about what you did in the past to be academically successful. Were there certain study strategies or ways that you received assistance? If so, find out about all of the resources for academic support that your school currently provides. Many schools offer resources such as tutoring, writing support, etc. Review the resources below for more tips on being academically successful.



Resources

Your answers indicate that the level of resources and support you have for going to school is an issue of **reasonable concern**. You are encouraged to think about the support you will need in the areas of finances, health, family and employment. If you are concerned that you may lack support in one or more of these areas, read the resources below and then have a conversation with the appropriate persons about your needs for support.



Reason

Your answers indicate that your reasons for going to school may be a **minor concern**. You have thought about the benefits and the sacrifices involved in continuing your education. Going to school may be a top priority for you now, but keep on your guard so that other factors don't compete with the desire to improve yourself through education. Review the resources below to learn about ways to keep yourself motivated.

Resources For Support

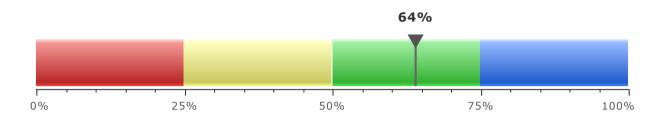
- What It Takes To Be A Successful Student
- Stress Management
- Finding time to study Tips from other student moms.
- Finding a place to study
- Study Environment Analysis provided by Virginia Tech University
- The Study Spot: Creating a Place to Get Your Work Done.
- The value of a college degree
- What good is a college education anyway
- Eight questions to ask before going back to school
- Einstein had to go to class too
- College entrance exam study tips and strategies
- Am I smart enough to get into college?
- Take a free online IQ test.
- How do you find time to study? A practical guide including a time budgeting worksheet provided by Northern Virginia Community College
- The challenge: Finding time to study
- The importance of making a schedule
- Study finds link between Facebook usage and low grades in college
- How long does it take to earn an online degree?
- Budgeting time for studying.
- How to Succeed in College Courses
- Effective study skills

Individual Attributes

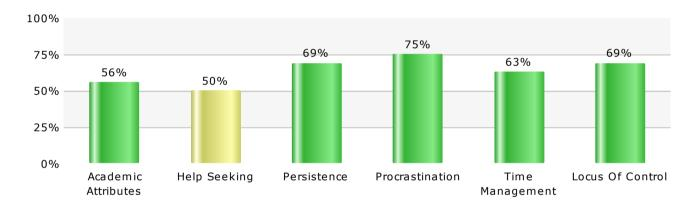
This section measures six items: time management, procrastination, persistence, academic attributes, locus of control, and willingness to ask for help. These attributes can be enhanced or improved through academic interventions. Ask your faculty member or academic advisor about the resources for remediation and/or support which your school may provide.



The maximum possible score for this section is 100%. You scored a total of 64%.



Detailed Results



³ Academic Attributes

Academic attributes reflect your history of success with academic pursuits as well as your perceived ability to perform well academically. While you have had some success academically, you could potentially have academic challenges. It is recommended that you discuss this with someone such as an academic advisor or faculty member.

2 Help Seeking

The Help Seeking category reflects your willingness to ask for help when you encounter a problem. It is very important that you seek help from the faculty member or other appropriate person when you are confused about the course content. **Your score indicates that you resist asking for help.** When you experience problems in your courses, do not waste time, but seek help soon.

Persistence

3

Persistence is a measure of your likelihood to finish what you started. **Your score indicates a moderate rate of persistence based on your prior experience.** During your courses you may have feelings of isolation or feel overwhelmed. At these times don't allow yourself to become discouraged and entertain ideas of dropping out. Hang in there!

³ Procrastination

Procrastination is putting off until tomorrow what could be done today. It is easy to delay starting work on assignments. **Your score indicates that you are somewhat likely to procrastinate.** You are

encouraged to get started immediately on course assignments. Imagine how good it would feel to complete an assignment early.

3

Time Management

Courses have differing expectations regarding attendance and/or participation. However, a significant amount of time is still required each week for reading course materials. **Your score indicates that time management could be a problem for you.** It is recommended that you carefully read the course syllabus, then get a calendar and plan the due dates for all of your assignments. Plan for a specific number of hours each week to work on course assignments.

3

Locus Of Control

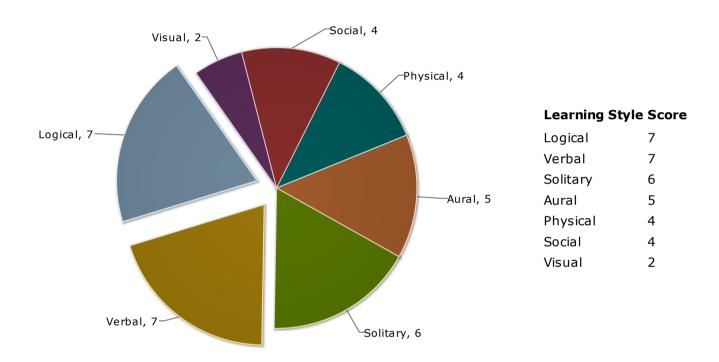
Locus of Control is a measure of the degree to which you feel that you are in control of what happens to you. A person with high (internal) locus of control believes that their experiences are controlled by their own skill or efforts. **Your score indicates a moderate degree of locus of control.** This may leave you having feelings that regardless of your efforts, your grade will mostly be determined by how much the teacher likes you or just fate. You are encouraged to periodically discuss your performance in the course with your faculty member.

Learning Styles

People learn differently. Some people are very comfortable reading large amounts of text. Others are more comfortable listening to someone speak or writing things down for themselves. A person's preferred "learning style" is the approach to learning that feels most natural to them. It is based on a combination of their experiences, strengths, weaknesses, and preferences. Everyone has a mix of learning styles, and some people have strong, dominant learning styles. There are no "right" or "wrong" learning styles. Most people tend to adapt their learning style to the context of learning. With practice a person can strengthen themselves in the learning styles that are least comfortable for them. When a person recognizes the learning styles that work best for them, they can then make a better informed decision about the ways that they approach learning new things.



Your primary learning styles are Logical, and Verbal. You can view more information about each learning style in the expanded learning styles details located in the Appendix.



About Your Primary Styles

- Logical (mathematical) When it comes to understanding and remembering new information, you feel most comfortable when you use logic, reasoning, and systems thinking.
- Verbal (linguistic) You prefer to be able to describe the new information that you are learning by using words.



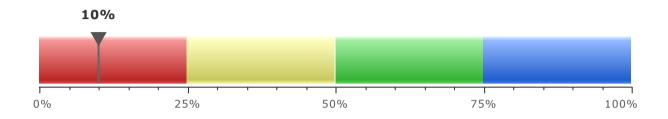
REMINDER: You can view more information about each learning style in the expanded learning styles details located in the Appendix.

Reading Rate & Recall

The average adult reading rate for English prose text in the United States is around 250 to 300 words per minute. Research shows that reading is around 25% slower from a computer screen than from paper. Thus you may slightly increase your results to find your speed when reading from paper.



Your on-screen reading recall was measured at 10% as indicated below





Your on-screen reading rate was measured at 6210 WPM as indicated below

Reading Rate

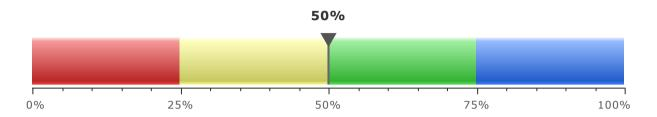


Technical Competency

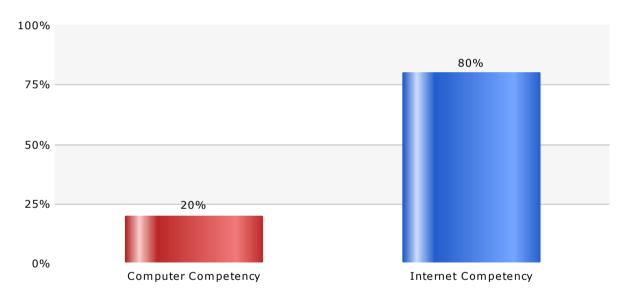
In order to participate in class, a student must have some way to get to the classroom. A student in a traditional class may drive a car on a highway to attend class, but a student in an online course "drives" a computer on the Internet (the Information Highway) to "attend" class.



The maximum possible score for this section is 100%. You scored a total of 50%.



Your score indicates that you may lack some of the basic skills needed to use a computer and the Internet. Students who are not comfortable using a computer and the Internet often fall behind. You may want to consider becoming more familiar with using personal computers and the Internet before you enroll in an online or technology rich course.



1

Computer Competency

Your responses indicate that you may not have had much experience using a computer. You may find it difficult to complete assignments in your courses if you need to spend time learning how to use the computer. (Imagine if you had to drive a car to a class, and you started learning to drive on the first day of class!) You may want to consider becoming competent in basic computer skills, such as printing and opening and saving files, before you commit yourself to a course. Here are a few sites that offer free computer tutorials:

- http://www.techtutorials.com/
- http://www.trainingbetter.com/computer.htm
- http://tutorials.beginners.co.uk/



Internet Competency

Your responses indicate that you have quite a bit of experience using the Internet but that there are some aspects of the Internet that may be still new to you. You may find it difficult to access course materials and assignments in your courses if you need to spend time learning how to take advantage of some aspects of the Internet. (Imagine if you had to attend class on a strange campus, and you didn't start figuring out how to get to the campus and the building until the first day of class!) You may

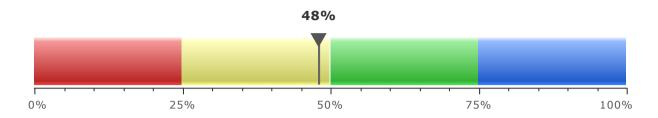
want to consider "surfing" the Internet and becoming more competent in basic skills, such as downloading files and using email, before you commit yourself to a course. Some basic Internet information has been compiled by April Maskiewicz at

 $\underline{\text{http://tepadmin.ucsd.edu/maskiewicz/MeaningfulScience/Intskills_stu.htm}} \text{ and you can find free Internet skills tutorials at } \underline{\text{http://tutorials.beginners.co.uk/index/category/10}}.$

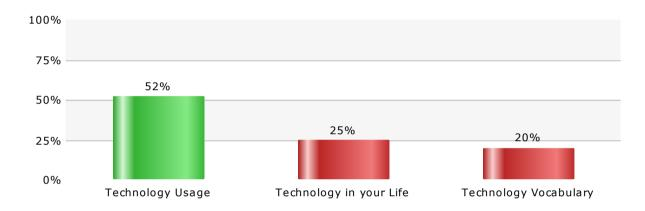
Technical Knowledge



The maximum possible score for this section is 100%. You scored a total of 48%.



Detailed Results



3 Technology Usage

You are quite organized and adept at using several technology applications. You will be able to use and sharpen these skills while taking your courses.

1 Technology in your Life

You are at the lowest level of technology usage on this scale. Persons who regularly use several items of technology and who regularly complete tasks online will have the experience needed to be comfortable and confident taking courses. Because you are integrating very little technology into your regular routine it is recommended that you take advantage of the technology support services provided by your institution. You may also use the Technology Tutorials provided below.

Technology Vocabulary

You are at the lowest level of technology knowledge on this scale. In courses some of the terms used on this assessment may be regularly used. You will be expected to know what the terms mean and how their meaning impacts your ability to learn. You are strongly encouraged to seek the technology support services provided by your institution to increase your understanding of technology. You may also use the Technology Tutorials provided below.

Personal Computer/Internet Specification



1

Do you own a computer?:

Your answer: Yes

It is good that you own your own computer. You are encouraged to make sure that your virus protection is kept updated and that you regularly back up your files.



Estimate how many years old the computer is which you will use to participate in your courses.:

Your answer: 1 - 2

With a computer this new you should not have any problems accessing your courses.



How do you connect to the Internet?:

Your answer: Cable\DSL\Fiber Optic

You should not experience problems connecting to your online courses using a cable, DSL, or fiber optic connection.



What type of operating system do you have on the computer?:

Your answer: Windows 8.1

You should not have any problems accessing online courses with this operating system.

Typing Speed & Accuracy

A student does not have to be an expert typist to succeed in a course. However, the faster you can type and the fewer errors you make will impact your ability to participate in your courses.

The average workplace typist reaches about 50 to 60 words per minute. The average web surfer comes in at around 30 words per minute, at a peak. Many courses require you to type as you participate in discussion boards, email the instructor, and compose papers. If you type slower than about 20 words per minute, you should consider using a resource such as www.learn2type.com. This resource is the leading FREE Web site that helps you master the skills of touch typing. Whether you're a typing expert or just a "hunt & peck" beginner, the interactive exercises in this Typing Tutor automatically adjust to your skill level. The better you get, the more challenging the typing exercises become. You can come and go as you please and pick up the typing lesson where you left off.

49 WPM **Gross Score:**

Total Errors: 26

Net Score: 18 WPM Time Elapsed: 50 seconds

Characters Per Minute: 334 37% Accuracy:

Text Typed:

Probably the greatest benefit of online education is the incredible convenience that it offers. Unlike a traditional class, online courses usually do not have regular meetings. **Text Given:**

There still may be due dates for assignments and exams, and you may have

scheduled chat sessions.

problably the grdeat besnfift o online education is the increui8dbloe ocnvistent hat is

offers, unlisa dtrastional conclass online coursesusally don ton thave requarl

meetings, there sstill may be due dates for assignmetns and examdmd and you anm

have scheudloed chate asesions.

Probably the greatest benefit of online education is the incredible convenience that

it offers. Unlike a traditional class, online courses usually do not have regular **Errors Found:** meetings. There still may be due dates for assignments and exams, and you may

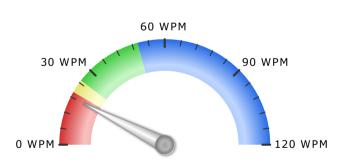
have scheduled chat sessions.

Typing Accuracy

50 % 25 % 75 %

Measured at 37 %

Typing Speed



Measured at 18 WPM

Average Typing Speeds

64 - 120 WPM
56 - 63 WPM
49 - 55 WPM
44 - 48 WPM
38 - 43 WPM
34 - 37 WPM
30 - 33 WPM
26 - 29 WPM

9th 10% 21 - 25 WPM

Bottom 10% 4 - 20 WPM <<< Your Score

Appendix

Resources For Support

A multitude of resources exist on the World Wide Web. Those listed here are just a small sample of what is available in terms of information or tutorials on the topics focused on in this assessment. Some of these sites are free; a few require a subscription or fee. To find more or different information beyond these sites, feel free to perform your own web search.

Life Factors

- What It Takes To Be A Successful Student
- Stress Management
- Finding time to study Tips from other student moms.
- Finding a place to study
- Study Environment Analysis provided by Virginia Tech University
- The Study Spot: Creating a Place to Get Your Work Done.
- The value of a college degree
- What good is a college education anyway
- Eight questions to ask before going back to school
- Einstein had to go to class too
- College entrance exam study tips and strategies
- Am I smart enough to get into college?
- Take a free online IQ test.
- How do you find time to study? A practical guide including a time budgeting worksheet provided by Northern Virginia Community College
- The challenge: Finding time to study
- The importance of making a schedule
- Study finds link between Facebook usage and low grades in college
- How long does it take to earn an online degree?
- Budgeting time for studying.
- How to Succeed in College Courses
- Effective study skills

Individual Attributes

- Note-taking Skills
- How to Study
- Study Skills Help Information

Learning Styles

- Advice for Enhancing 3 Basic Learning Styles
- Advice on Bringing Your Learning Styles Into Balance
- Discover Your Learning Style
- Successful Learning: Cycle through Learning Styles

Reading Rate & Recall

- Reading Rate Test & Improvement Techniques
- Reading Comprehension Lessons

Technical Competency

- Outline of Computer Literacy Skills
- How Stuff Works click on the computer option on the left menu
- Basic Computer Tutorial

Technical Knowledge

- Outline of Computer Literacy Skills
- How Stuff Works click on the computer option on the left menu
- Basic Computer Tutorial

Typing Speed & Accuracy

- Listing of Touch Typing Tutors (including freeware)
- Typing Tutor Game

Expanded Learning Styles Information

Logical

Logical (mathematical) – When it comes to understanding and remembering new information, you feel most comfortable when you use logic, reasoning, and systems thinking.

Do you enjoy word puzzles such as crosswords or math puzzles such as Sudoku? Can you conduct basic or even moderately complex math computations in your head? Do you find comfort in setting a financial budget and/or keeping a to-do list and checking things off? Do you often rank-order the items on your to-do list? Do you find yourself sometimes identifying flaws in someone else's reasoning? If these statements describe you, then you have a tendency toward being a logical learner.

A person with a logical learning style may often say these phrases:

- Now that really seems logical.
- It just makes sense to me.
- The facts speak for themselves.
- I am going to check that off my list.

Implications for learning

What does being a "logical" person like this mean to you as you attempt to learn new things? As a logical learner you are naturally inclined to want to understand something rather than just memorizing facts. This can be a strength or a weakness. Use your natural curiosity to deeply understand the concepts in your courses, but don't allow yourself to get too bogged down in something that you do not understand. Some have called this "analysis paralysis." Recognize that at times when preparing for a test, memorization is appropriate.

Use your natural organizational skills for your benefit. Make lists of all the things you need to study, and reward yourself by checking them off upon completion.

A logical person enjoys a mental challenge. If you are feeling mentally fatigued by your course content, it may actually rejuvenate your thinking to take some time out and work a crossword or math puzzle.

Finally, understand that not all people are as logical as you in their approach to learning. You may find that you have completed your assignments far ahead of your classmates. Do not be critical of others if they do not keep up your same pace or use the same orderly process toward learning that you use.

Verbal

Verbal (linguistic) – You prefer to be able to describe the new information that you are learning by using words.

Has anyone ever called you a "wordsmith?" Do you excel at word games ranging from crossword puzzles to tongue twisters to word related board games? Do you seem to have a knack for making up rhymes or acronyms? Do you consider your vocabulary to be more robust than most others? Do you look up the meaning of words that you do not know? If these questions relate to you, then you have a verbal learning style.

A person with a verbal learning style may often say these phrases:

- Put it in writing.
- I need to talk to you about something.
- Did you mean to say this word?
- In other words...
- Let me spell it out for you.

Implications for learning

What does being a "verbal" person like this mean to you as you attempt to learn new things? Recognize that being a "verbal" learner can be a real advantage. There are many learning strategies that may come naturally for you and be quite effective. Consider using these learning strategies:

- 1. Read the content of the course out loud to yourself. Verbal learners pick up on clues when they can both see and hear words.
- 2. Make use of acronyms when memorizing or organizing content.

3. Talk out loud to yourself and put the course content in your own words.

Solitary

Solitary (intrapersonal) – When it is time to focus on a learning task, you prefer to be alone.

Do you find that you can think best when you are not distracted by others? Have you ever found yourself retreating to a quiet place when it is time to study? Have you ever turned down an invitation to study with a group? Do you consider yourself to be introspective – aware of your own thoughts and feelings? Do you keep a journal or other private log? Are self-help books one of your favorite types of reading? Do you tend to select vacation places that are not too crowded? If these statements describe you, then you probably are inclined toward a solitary learning style.

Contrary to popular beliefs, people with a solitary learning style are not necessarily "loners." In fact they may really enjoy being around others and have many friends. But when it comes time to mentally focus on a task such as studying for a test, people with a solitary learning style feel more natural and can be more productive when alone.

Solitary learners are often typified as being "thinkers." Solitary learners enjoy a peaceful and quiet moment alone with their thoughts. Because of this, they are typically aware of their own thoughts and emotions. They often are highly motivated because they take time to assess their own accomplishments and goals.

A person with a solitary learning style may often say these phrases:

- I just need to get away for a while.
- I need some time to think it over.
- I need some "me" time.
- Silence is golden.

Implications for learning

What does being a "solitary" person like this mean to you as you attempt to learn new things? First of all recognize that there are no "right" or "wrong" learning styles. Often people with a solitary learning style may feel criticized by individuals with "social" learning styles. However, a wise person knows their own preferences and is confident in defending their choices. Express to your friends that it just feels more natural for you to study alone, and you appreciate their understanding of that.

If learning alone feels most natural for you, then plan time to be alone as a part of your educational activities. You may also need to plan for a space which is free from distractions.

Being alone can have advantages and disadvantages. The advantage of being able to focus more may be cancelled by the disadvantage of the lack of accountability. Even if you are a solitary learner, it is good to share your progress with another person so that they can help to keep you motivated. While your "study partner" may not be physically there with you as you study, they can check in on you to make sure that you are staying on task.

If, while studying, you find that you do not understand something, don't spend too much time trying to "figure it out for yourself." Don't hesitate to call someone else such as a classmate or the instructor. This may prevent you from wasting considerable time.

Resist the temptation to use your alone time which should be used for studying for other pleasures such as napping, electronic games, or non-education related reading. Keeping a journal of the amount of time that you spend actually studying may be a beneficial exercise.

Take advantage of the fact that you are alone. This may allow you to talk out loud to yourself as you are studying. You may also find it useful to even role play situations by yourself. You can also use the private time to strengthen your aural learning styles by putting course content to music and singing the songs to yourself to help you remember the information.

Aural

Aural (auditory-musical) - You find that using sound and music in your learning environment is a good strategy.

Do you seem to most often have a "song in your head?" Do you find yourself regularly strumming your fingers or tapping your pencil? Can you sing well or play a musical instrument? Have others commented that you have strong musical abilities? When you hear certain songs, does it evoke strong emotions? If this describes you, then you most likely have an aural learning style.

A person with an aural learning style may often say these phrases:

- That sounds good to me.
- That name rings a bell.

- Your voice is "music to my ears."
- I am "tuning you out."
- I hear you loud and clear.

Implications for learning

So what does being an "aural" person like this mean to you as you attempt to learn new things? One of the most often used advantages is that aural learners can "set facts to music" which helps them to learn the information. Aural learners can often "make up a song" about a concept to serve as a memory aid. Examples of this include "The President's Song" or "The Alphabet Song" which young learners use early in their education.

Another useful technique is to have music playing in the background as you are studying. Aural learners often report that they can focus much better when music is present than in silence. Some even report that during a test they can recall a song that was playing while they were learning certain facts.

Even persons with low levels of aural learning styles may find it useful to think of a popular jingle from a television commercial and "put the facts to music" using the rhyme and rhythm of the jingle as a memory aid.

A final strategy for aural learners is to identify music that motivates them. Perhaps it is a song like "Eye of the Tiger" which stirs motivation. Then when beginning an exam or learning activity, the person can be humming that song to themselves to boost their motivation and confidence.

Physical

Physical (kinesthetic) - You like to be actively involved in learning by using your hands, body, and sense of touch.

Have you ever found that you can think clearly when you are exercising or doing something like going for a walk? Do you often find yourself getting up from your desk just to move around? Do you enjoy physical activities like sports and making things with your hands? If so, then you have a tendency toward the physical learning style.

A physical learning style can exhibit itself in many ways. It may be that you like doing detailed tasks with your hands such as sewing or carving. You may enjoy "getting your hands dirty" with manual labor like gardening. Or it could be that you seem to have a strong sense of feel to notice differences in textures or fabric. You could be the type of person who seems to "talk with their hands." As a child you may have been inclined to take your toys apart just to see how they worked.

A person with a physical learning style may often say these phrases:

- This feels like the right thing to do.
- I can't get a handle on the situation.
- Let's keep in touch
- I follow your drift.
- They need to get a grip.
- That idea just does not sit right with me.
- My gut instinct is...

Implications for learning

What does being a "physical" person like this mean to you as you attempt to learn new things? Some physical learners report that they feel trapped or confined in a lecture classroom. Just listening to someone else talk does not appeal to them. They feel the desire to "get up and move around."

When you find yourself in a lecture class, it should help if you are active with taking notes. The act of taking notes will keep your hands and mind busy. As things are being described try to imagine what they would feel like if you were actively doing them. For example, if you are studying about forests try to imagine going on a hike. Think about the sensations of walking up a steep hill. Imagine how tired your legs and feet would feel. Identify what sounds you might hear and the smells you might encounter.

As you are preparing your study materials, use physical objects as much as possible. This may be in the form of flash cards for math or manipulatives to help you organize mathematical concepts. If you are studying a subject like biology, as much as possible try to actually hold, touch, and feel the objects being studied.

Experiential learning is a beneficial learning technique for all types of learners, but especially for physical learners. Experiential learning is when you get out of the classroom or away from the computer and actually "experience" what you are studying. Reflect on your elementary learning experiences. It may be that you recall the "field trips" as much as any other learning strategies. As an adult learner you may need to craft your own "field trips."

If possible, you may also find it useful to do role playing to "act out" the concepts that you are studying. For example, if you are in a psychology course exploring topics related to hyperactivity, you might benefit from replicating the behavior of a hyperactive person.

Social

Social (interpersonal) - You feel most comfortable learning when you are surrounded by others.

Have others described you as a "people person?" Does being around friends seem to energize you? Do you feel sad or fatigued if you have to spend long periods of time alone? Are you the type of person that others come to when they just need to talk about something? Have others commented that you are a good listener or conversationalist? Do you find that studying in a group is beneficial? Does your understanding of something increase when you can "bounce your ideas off of someone?" Do you enjoy games that involve other people? If these ideas describe you, then you have a social learning style.

A person with a social learning style may often say these phrases:

- Let's get together on that.
- We can work it out.
- What do you think about that?
- We do better when we pull together.
- There is no "I" in "team."

Implications for learning

What does being a "social" person like this mean to you as you attempt to learn new things? Try to involve other classmates in your learning process as much as possible and when appropriate. Realize that this may not only help you, but them as well.

Being a social learner has strong advantages and disadvantages. Studying in a group can help you understand things better than perhaps you could on your own. A classmate may phrase something even better than the faculty member did. The energy and accountability that the group can provide can be a real plus. However, recognize that groups can often be distracted from the task at hand just by one or two persons in the group. Often groups can waste quite a bit of time with "socializing" that is not connected to learning. If you are studying with a group, plan to take frequent breaks to allow for informal and off-the-topic discussions. Then get back on task as quickly as possible.

Many social learners avoid participating in online courses because they fear they will miss the social interaction. While it is true that online courses do not typically provide face-to-face contact, there are many ways in which socialization can occur even in an online course. Ask your faculty member for permission to email the class to form an online study group. Many online courses provide tools such as group chat, discussion boards, and group email functions.

If you find that the tasks associated with continuing your education cannot be taking place in a very social environment, be sure to plan for time away from your studies for social interaction. If you do not, you are likely to get discouraged in your course work.

Visual

Visual (spatial) - You seem to comprehend new information when you can see a picture or graphic to illustrate it.

If someone asks you for directions, do you tend to draw them a map? Do you typically find that you have a "good sense of direction?" Can you easily remember where you parked your car in a large parking lot? Do you often find yourself "doodling" while taking notes? If these ideas seem to describe you, then you are likely a visual learner.

A person with a visual learning style may often say these phrases:

- Let me show you.
- I can picture it in my mind.
- I can see his face, but I can't remember his name.
- I don't look at it that way.

Implications for learning

What does being a "visual" person like this mean to you as you attempt to learn new things? With the evolution of the Internet, there has never been a better time to be a visual learner. Using a search engine, one can easily locate images and diagrams for most concepts covered in a course. Take advantage of these resources.

In addition to the visual resources which you can find online, there is benefit to drawing things out for yourself and/or visualizing things in your mind. You may find it beneficial to draw concept maps to illustrate related ideas. Make use of your impulse to scribble by producing items that are related to the course content.

Organizing information using colors may be especially beneficial for you. As you take notes, underline or highlight items using colors.